



WORKSPACE48[™] *Anvil*

The Anvil Desking line with the Devise e-Panel divider system embraces features of the modern office and brings you an elite system that works seamlessly on all your favorite Workspace48 fixed desks.



ANVIL STRAIGHTLINE



Anvil Desking with Devise Slate

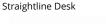
STANDARD FEATURES

- + 2.0" x 2.0" triangular o-leg end frames with flush ground weld finish
- 2.0" x 1.0" rails
- Stock laminates are shown below. Other finish options are available with extended lead times
- Arctic White powdercoat to all steel components
- Leveling glides
- Standard screen colours in Misty Grey, Slate Charcoal, and Cobalt Blue
- Worksurface height 28.75"

STANDARD WORKTOP SIZES STRAIGHTLINE

48"w x 24"d	60"w x 30"d
48"w x 30"d	72"w x 24"d
60"w x 24"d	72″w x 30″d







Straightline Single Sided Double

	17	-
T		6

Straightline Single Sided Triple

Landmark

Wood

Grey Elm



Straightline Two Sided



Straightline Two Sided Double



Straightline Two Sided Triple

Frame Color **Screen Color**

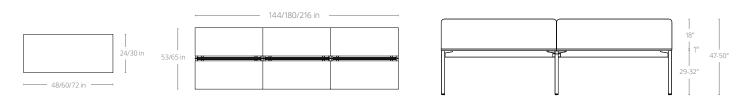
White





Grey

UNIT DIMENSIONS



Continental

Walnut

Laminate

Classic

White

ANVIL 90°





Anvil Desking with Devise Cobalt Blue and Slate Charcoal Screens

STANDARD FEATURES

- $\cdot \ 2.0'' \times 2.0''$ triangular o-leg end frames with flush ground weld finish
- 2.0" x 1.0" rails
- Stock laminates are shown below. Other finish options are available with extended lead times
- Arctic White powdercoat to all steel components
- Leveling glides
- Standard screen colours in Misty Grey, Slate Charcoal, and Cobalt Blue
- Worksurface height 28.75"

STANDARD WORKTOP SIZES 90° DEGREE

72" x 72"w x 24"d

72" x 72"w x 30"d





90 Degree Workstation



90 Degree Four Pod

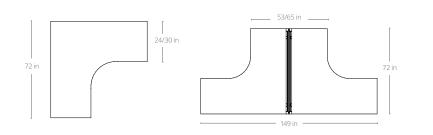
90 Degree Two Pod

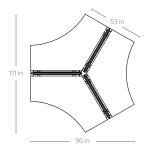


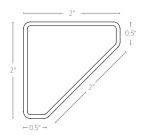
90 Degree Eight Cluster



* All dimensions are nomina







ANVIL 120°



STANDARD FEATURES

- $\cdot \ 2.0'' \times 2.0''$ triangular o-leg end frames with flush ground weld finish
- 2.0" x 1.0" rails
- Stock laminates are shown below. Other finish options are available with extended lead times
- Arctic White powdercoat to all steel components
- Leveling Glides
- Standard screen colours in Misty Grey, Slate Charcoal, and Cobalt Blue
- Worsurface height 28.75"

STANDARD WORKTOP SIZES 120° DEGREE

48" x 48"w x 24"d





120 Degree Workstation



120 Degree Three Cluster



120 Degree Six Cluster

Blue



















AXIS











ANVIL

AGILE

STORAGE & RECPTION

MODULUS

MODULUS FLIP

UNI FLIP